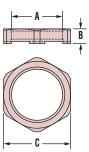




- Ideal for applications where Electromagnetic Interference (EMI) protection or Electromagnetic Compatibility (EMC) is needed.
- Innovative contact spring, due to strong clamping, virtually guarantees a secure shielded tap connection.
- Contact spring can be precisely positioned due to its clearly defined limit stop, making installation simple.
- Clamping technique ensures the cable can be rotated, pushed and easily dismantled during mounting.
- Excellent 360° shield contact with contact sleeve due to braided shield which runs into the gland.
- Combination of the sealing insert and the contact socket guarantees a constant contact quality with minimal transfer impedance.
- For use in clearance or threaded holes.
- DFARS Compliant



- Ideal for use with painted surfaces to ensure EMC/EMI integrity.
- Cutting teeth on locknuts provide optimal shield contact with painted surfaces.
- Nickel-plated finish over brass provides excellent corrosion resistance and durability.
- DFARS Compliant



a PennEngineering® Company

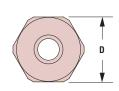
Heyco®-Tite EMC-2 Brass Liquid Tight Cordgrips

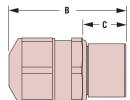
Straight-Thru, Metric Hubs

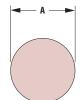
EMC Nickel-Plated Brass with Contact Sleeve

The Ultimate in Liquid Tight Strain Relief Protection

CABLE DIA. RANGE				PART NO.	THREAD Size	(h)		A	PART DIMENSIONS B C D					
Minimum		Maximum		NO.	SIZL	or 91	Clearance Hole Dia.		Max. O.A. Length		Thread Length		Wrenching Nut Flat Size	
in.	mm.	in.	mm.				in.	mm.	in.	mm.	in.	mm.	in.	mm.
Standard Thread														
.138 .197	3,5 5,0	.197 .256	5,0 6,5	4594 4595	M12 x 1,5	c 711 °us	.472	12,0	1.26	32,0	.39	10,0	.59	15,0
.236	6,0	.413	10,5	4596	M16 x 1,5	c FL °us	.643	16,0	1.38	35,0	.39	10,0	.71	18,0
.315	8,0	.591	15,0	4597	M20 x 1,5	c 91 0'us	.787	20,0	1.46	37,0	.39	10,0	.94	24,0
.492	12,5	.807	20,5	4598	M25 x 1,5	c 711 'us	.984	25,0	1.73	44,0	.43	11,0	1.18	30,0
.669	17,0	1.004	25,4	4599	M32 x 1,5	c 91 0'us	1.260	32,0	1.81	46,0	.51	13,0	1.42	36,0
Short Thread														
.138	3,5	.197	5,0	14594	M12 x 1,5	c FL 'us	.472	12,0	1.06	27,0	.20	5.0	.59	15,0
.197	5,0	.256	6,5	14595	W112 X 1,0	C Masus	.412	12,0	1.00	21,0	.20	0,0	.00	10,0
.236	6,0	.413	10,5	14596	M16 x 1,5	c 711 °us	.630	16,0	1.18	30,0	.20	5,0	.71	18,0
.315	8,0	.591	15,0	14597	M20 x 1,5	c 711 'us	.787	20,0	1.30	33,0	.24	6,0	.94	24,0
.492	12,5	.807	20,5	14598	M25 x 1,5	c 711 °us	.984	25,0	1.57	40,0	.28	7,0	1.18	30,0
.669	17,0	1.004	25,5	14599	M32 x 1,5	c SU °us	1.260	32,0	1.61	41,0	.31	8,0	1.42	36,0







Heyco®-Tite EMC Brass Locknuts

FMC Nickel-Plated Brass

EIVIG NICKEI-Flateu DI ass										
THREAD SIZE A	PART NO.	DESCRIPTION	E Thick in.	*	ENSIONS C Wrenching Flat Size in. mm.					
PG Thread				ı						
PG 7 PG 9 PG 11 PG 13.5 PG 16 PG 21 PG 29	4671 4672 4673 4674 4675 4676 4677	EMC LN PG 7 EMC LN PG 9 EMC LN PG 11 EMC LN PG 13.5 EMC LN PG 16 EMC LN PG 21 EMC LN PG 29	.13 .13 .14 .14 .14 .16 .18	3,3 3,3 3,5 3,5 3,5 4,0 4,6	.59 .71 .83 .94 1.02 1.26 1.61	15,0 18,0 21,0 24,0 26,0 32,0 41,0				
Metric Thread										
M8 x 1,25 M10 x 1,5 M12 x 1,5 M16 x 1,5 M20 x 1,5 M25 x 1,5 M32 x 1,5	4681 4682 4683 4684 4685 4686 4687	EMC LN M8 EMC LN M10 EMC LN M12 EMC LN M16 EMC LN M20 EMC LN M25 EMC LN M32	.13 .13 .14 .14 .16 .16	3,3 3,3 3,5 3,5 4,0 4,0 5,0	.43 .51 .59 .75 .94 1.18 1.42	11,0 13,0 15,0 19,0 24,0 30,0 36,0				
Material Certifications	c Su s Recognize	ted Brass W/TPE Sealing G	ogram of l		ers' Labora	tories				

File E51579 to both Canadian and U.S. requirements

Temperature Range IP Rating

-40°F (-40°C) to 212°F (100°C)

IP 68, IP 69K